

JULY/AUG/SEPT

OCT/NOV/DEC

JAN/FEB/MAR

APR/MAY/JUNE

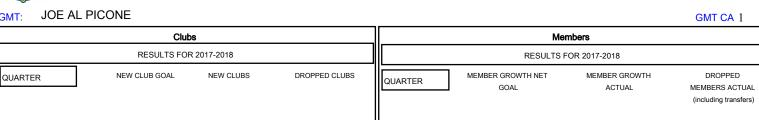
1

GMT MONTHLY MEMBERSHIP PROGRESS REPORT

Results as of: 4/30/2018

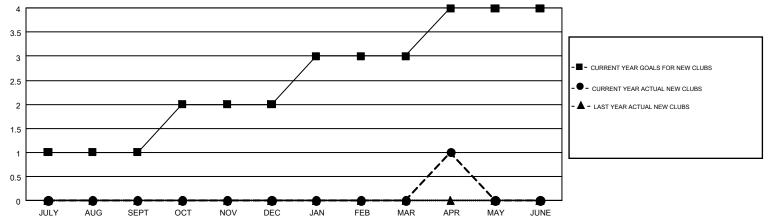
LOCATION: LOUISIANA

Multiple District 8

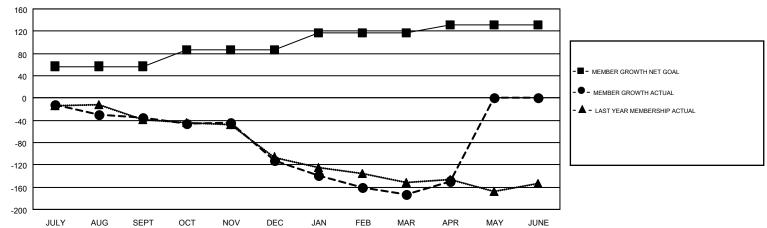


0 0 57 118 139 JULY/AUG/SEPT 0 4 29 56 128 OCT/NOV/DEC 0 0 31 42 103 JAN/FEB/MAR 0 49 24 15 APR/MAY/JUNE

GOALS AND ACTUAL NEW CLUBS CUMULATIVE



GOALS AND ACTUAL MEMBERS CUMULATIVE



DROPPED CLUBS: 4		83 CLUBS OF 152 ADDED 1 OR MORE NEW MEMBERS	GENDER DISTRIBUTION MALE 2,890 (69.07%)		
DROPPED MEMBERS			FEMALE	1,294 (30.93%)	
DECEASED	44	CLICK HERE FOR CUMULATIVE MEMBERSHIP DATA	TOTAL FAMILY UNIT MEMBERS		741
OTHER	56 294		FAMILY MEMBERS PAYING HALF DUES		385
TOTAL	394		II		